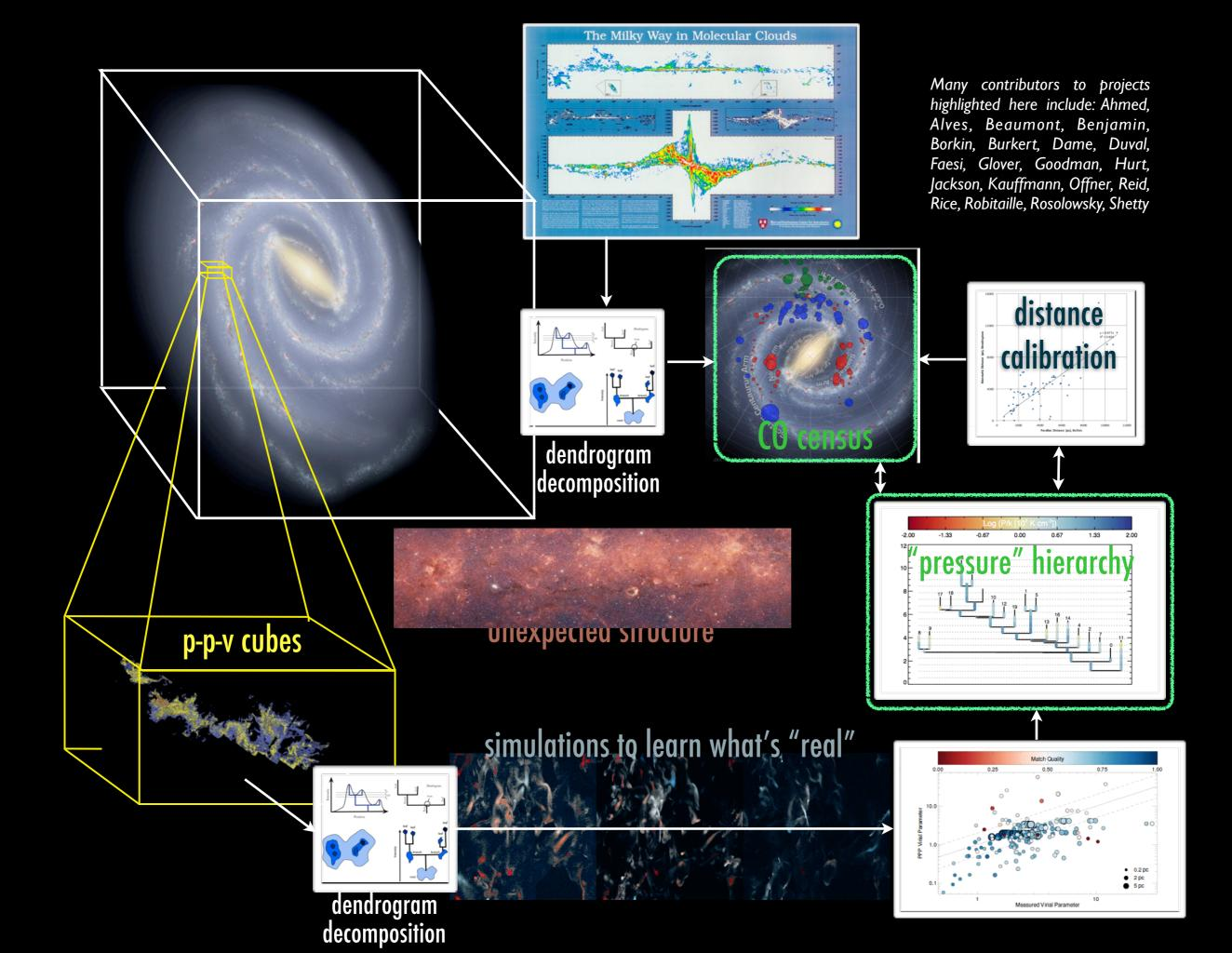
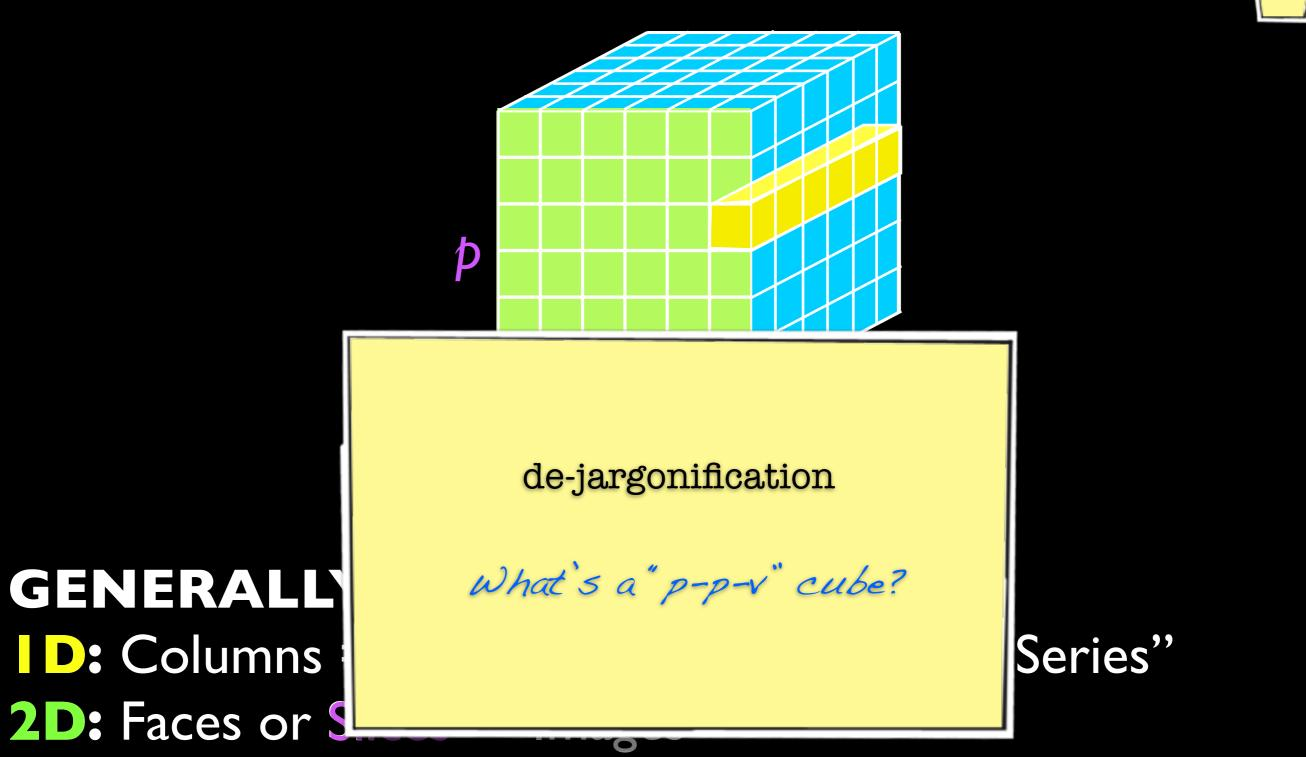
Numerically Constraining Star Formation in the Real Universe, with Observations

Alyssa A. Goodman

Harvard-Smithsonian Center for Astrophysics





3D: Volumes (e.g. p-p-v) = "3D Renderings", "2D Movies"
4D: Time Series of Volumes = "3D Movies"

Perseus Example



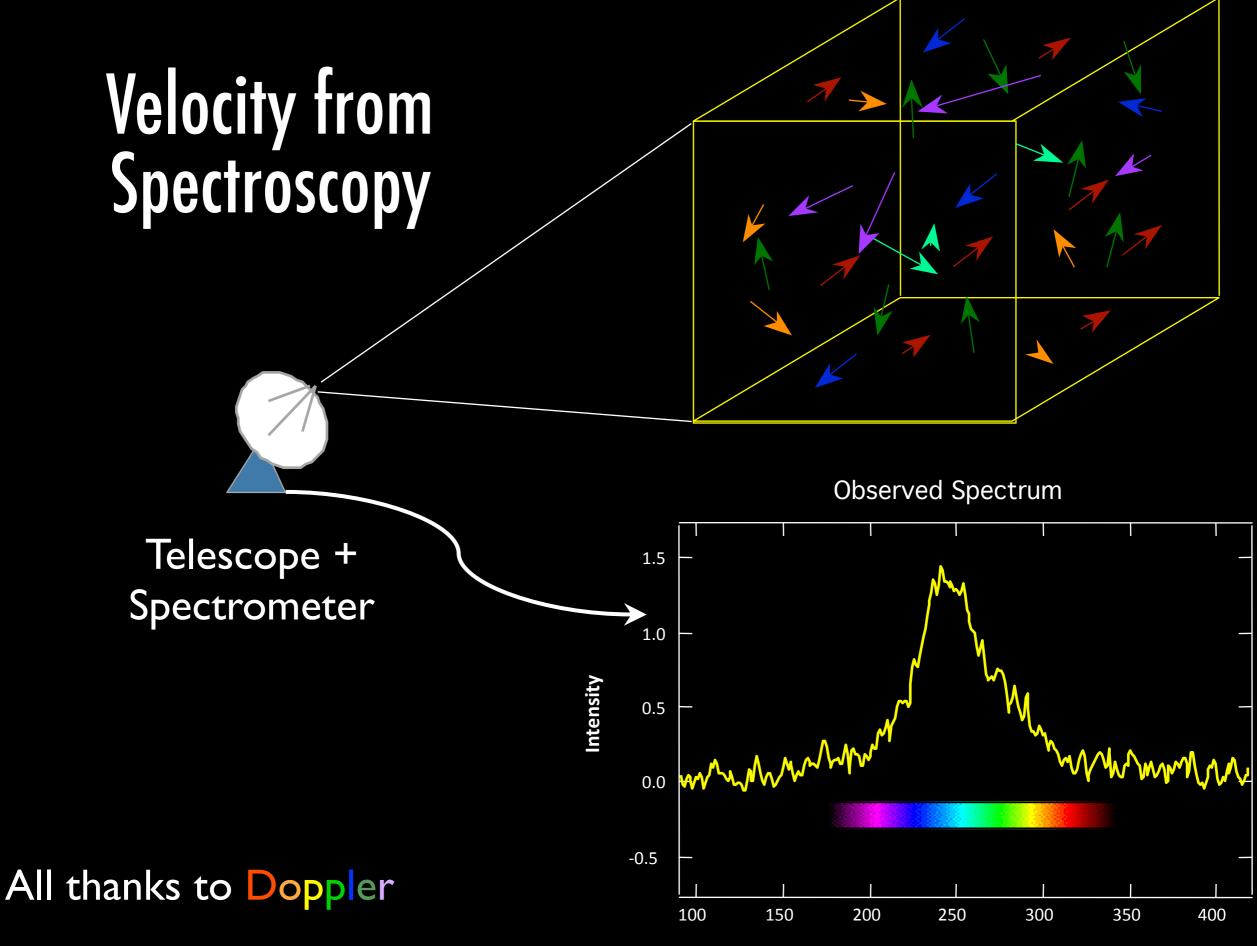
mm peak (Enoch et al. 2006)

sub-mm peak (Hatchell et al. 2005, Kirk et al. 2006)

¹³CO (Ridge et al. 2006)

mid-IR IRAC composite from c2d data (Foster, Laakso, Ridge, et al.)

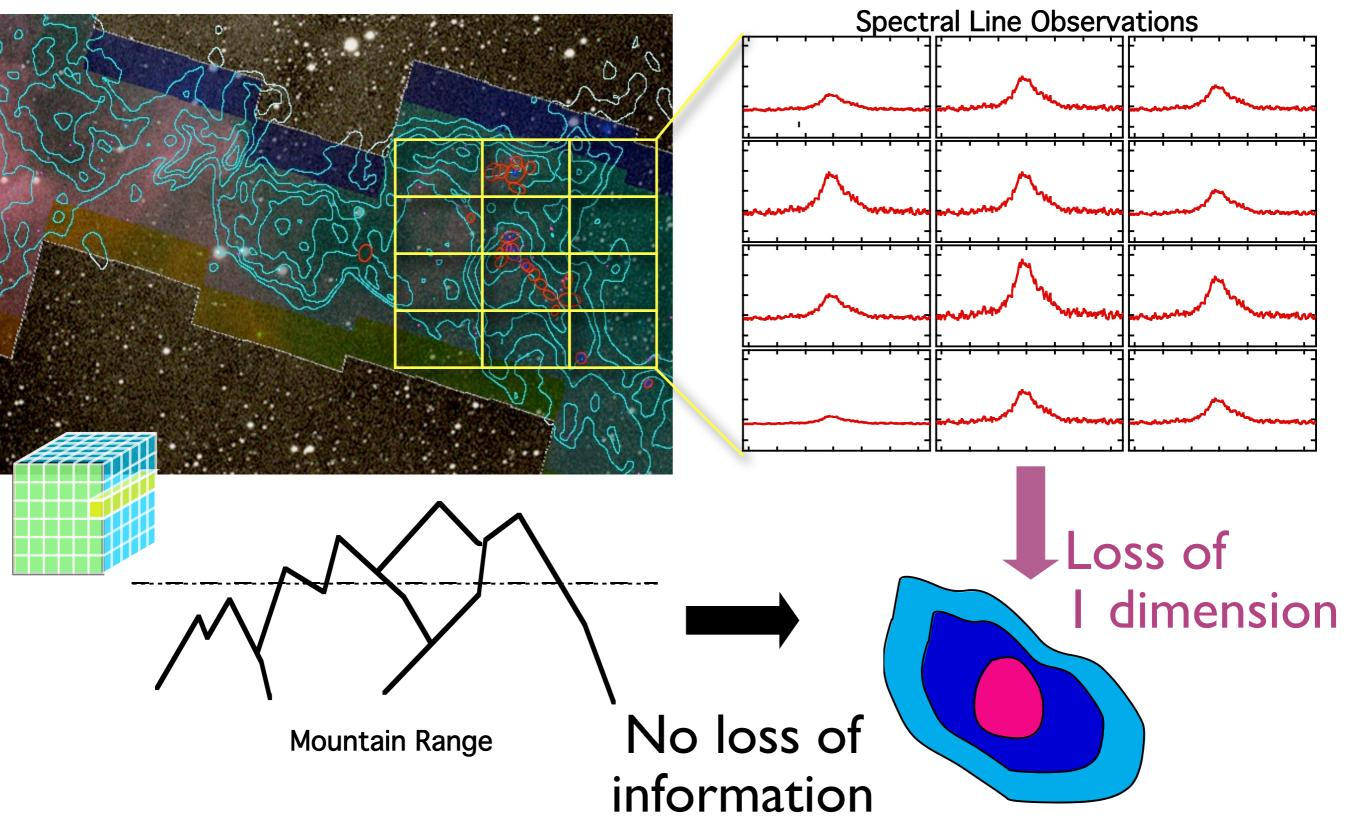
Optical image (Barnard 1927)



"Velocity"

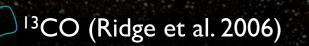


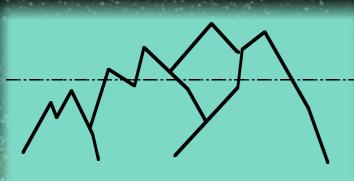
Spectral-Line Mapping



mage size: 520 × 274 /iew size: 1305 × 733 /L: 63 WW: 127







Mountain Range

"Astronomical Medicine"

"Κειτη"

"PERSEUS"




"z" is depth into head

"z" is line-of-sight velocity

http://am.iic.harvard.edu/

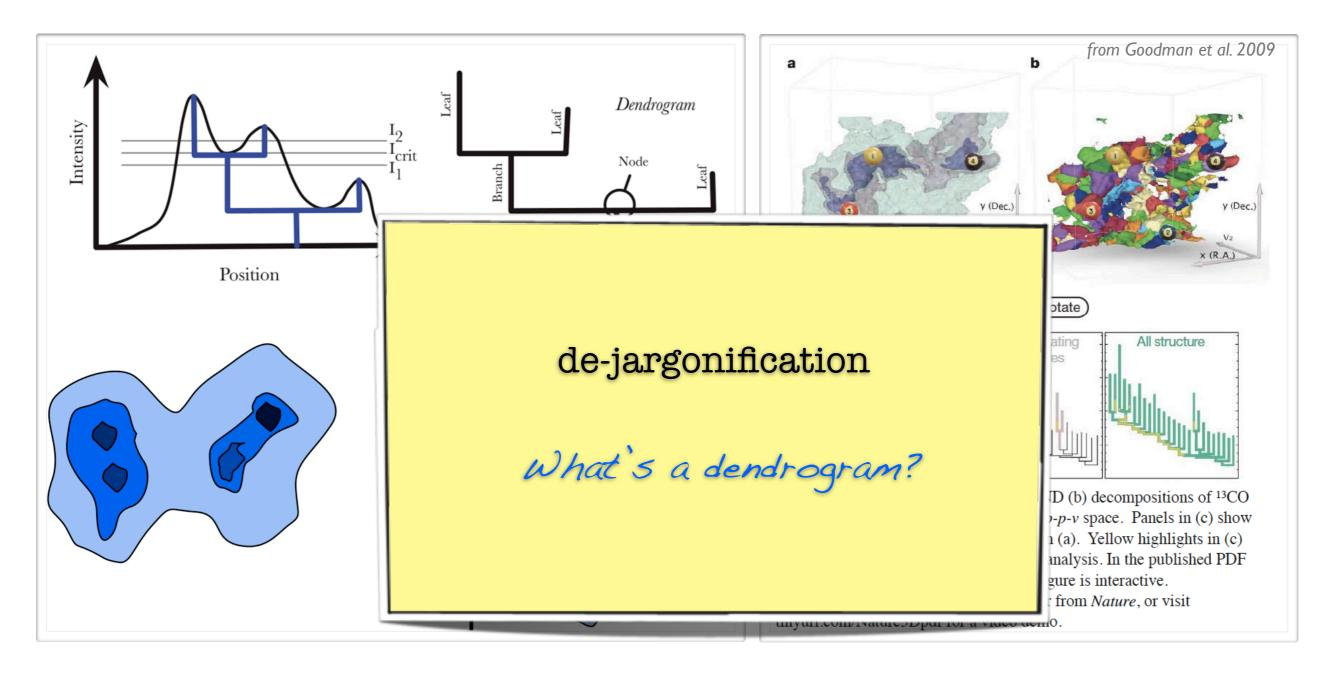




AstronomicalMedicine@



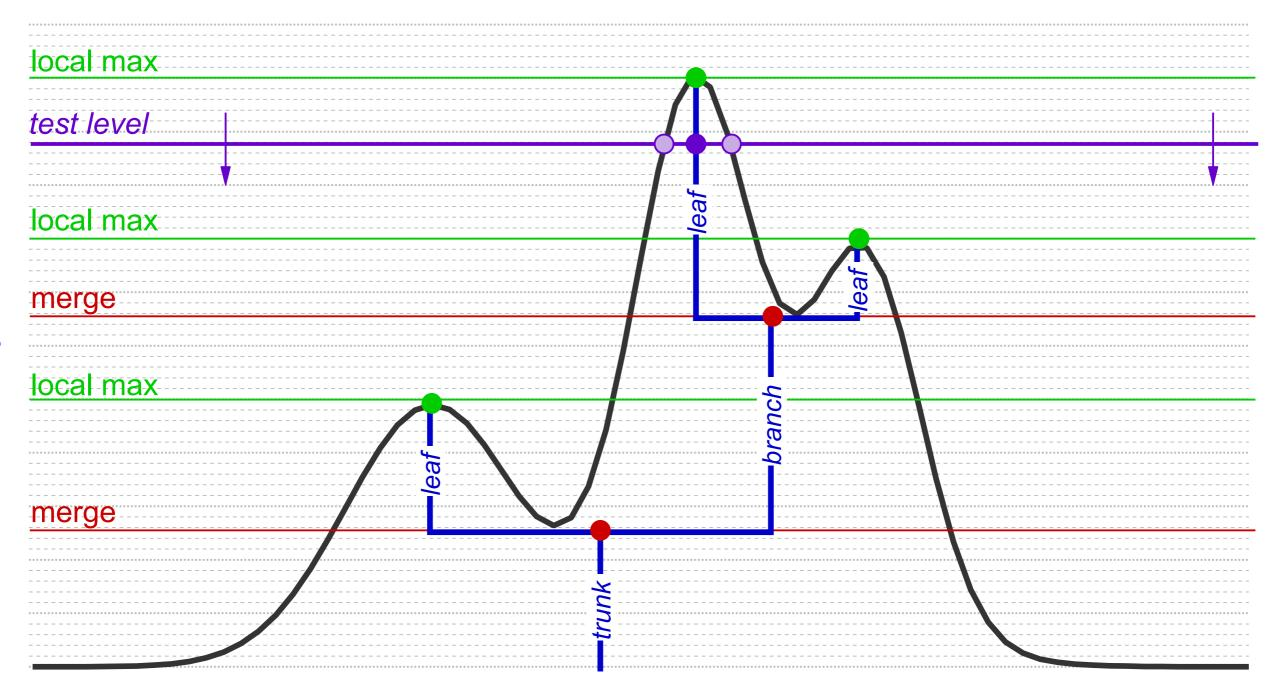
Dendrograms



Hierarchical "Segmentation"

Rosolowsky, Pineda, Kauffmann & Goodman 2008; and see Erik Rosolowsky's talk in a little while!

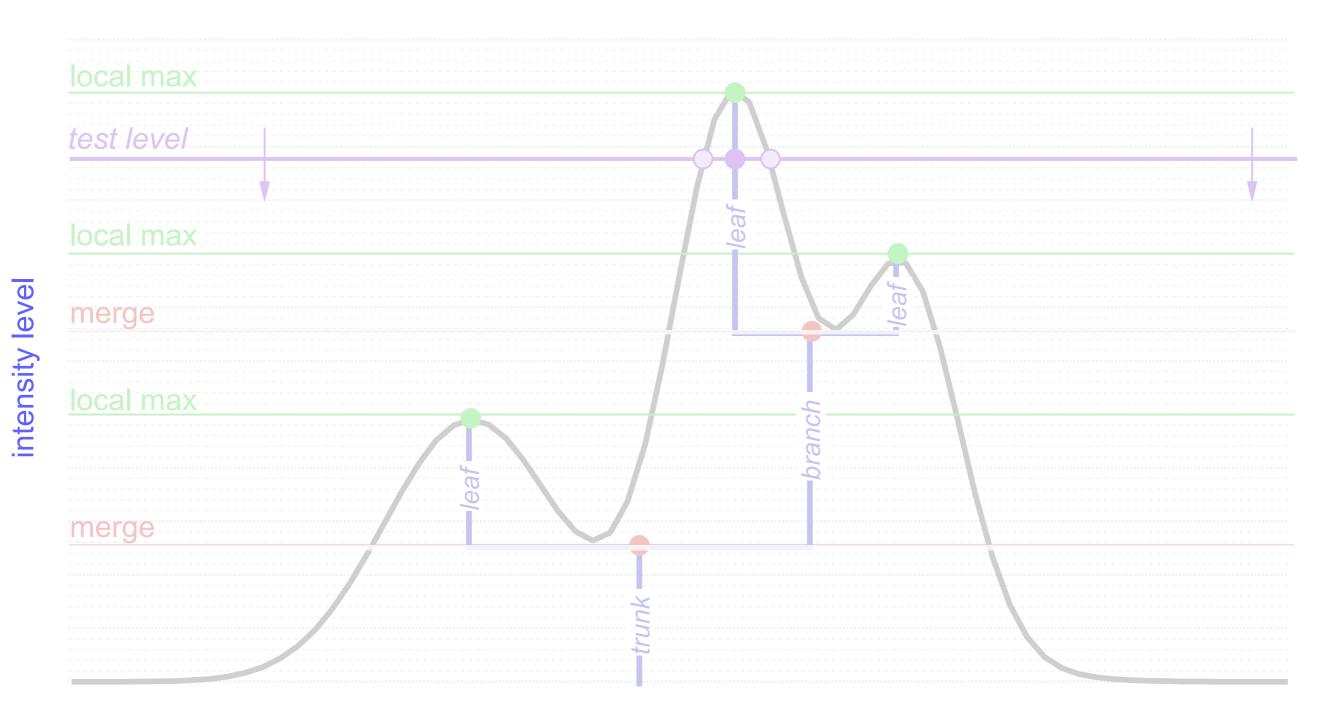
Dendrograms



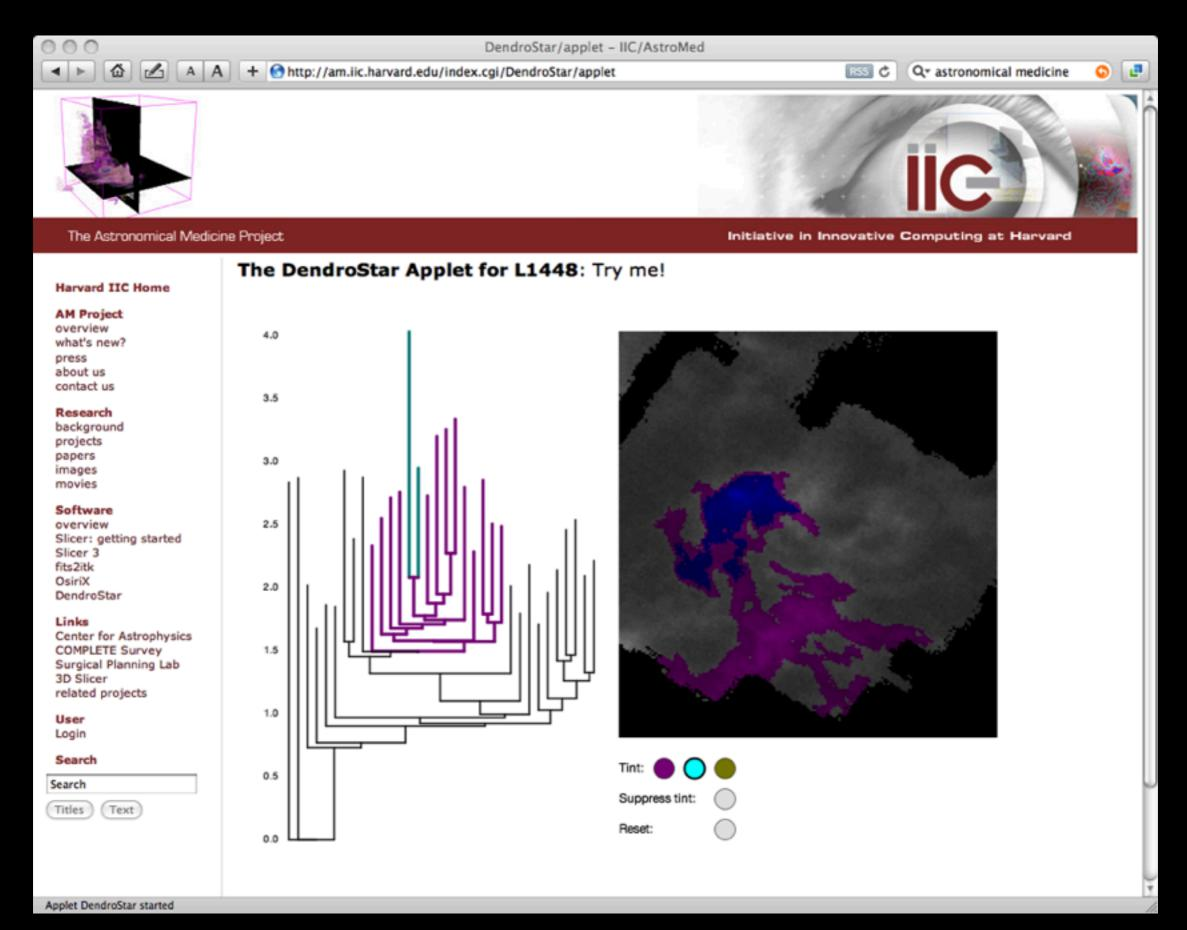
Hierarchical "Segmentation" Rosolowsky, Pineda, Kauffmann & Goodman 2008

intensity level


Dendrograms



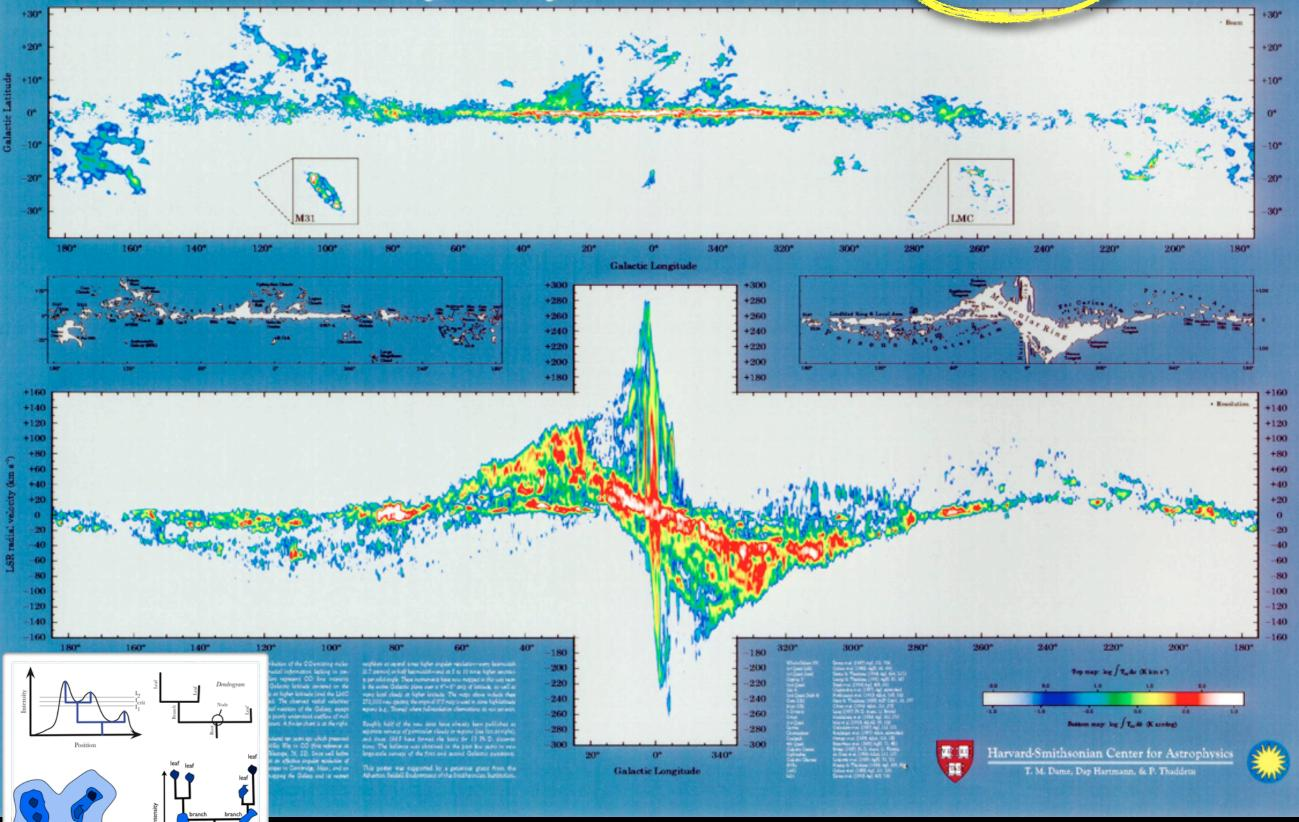
I-D: points; 2-D closed curves (contours); 3-D surfaces enclosing volumes see 2D demo at <u>http://am.iic.harvard.edu/index.cgi/DendroStar/applet</u>



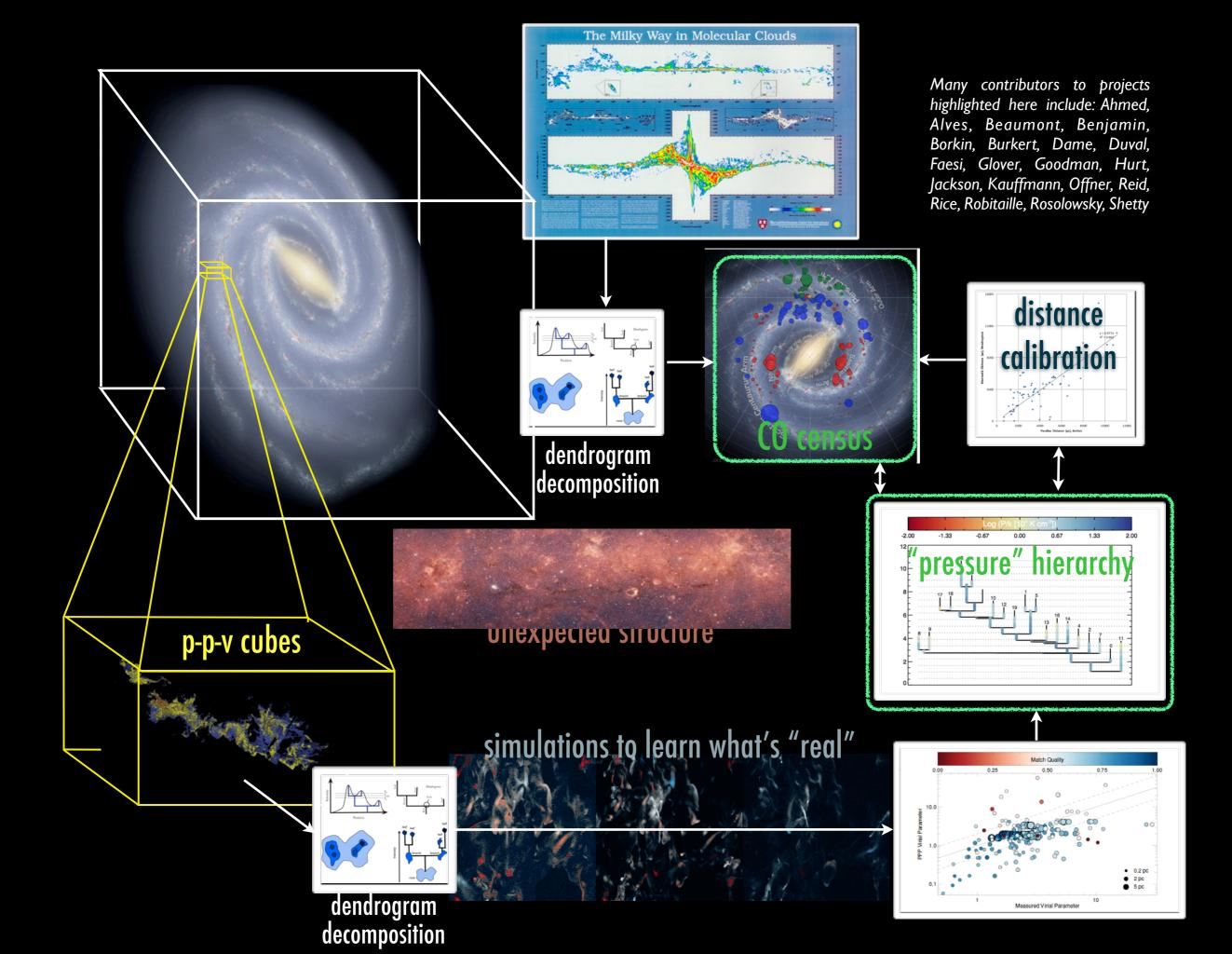
<u>http://am.iic.harvard.edu/index.cgi/DendroStar/applet</u> Dendrogram Algorithm by Erik Rosolwosky;Applet by Douglas Alan

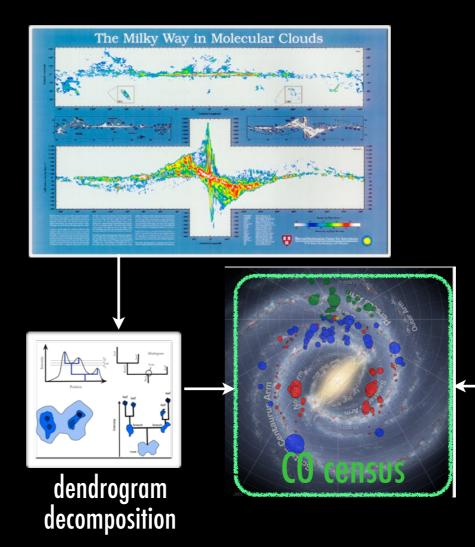


The Milky Way in Molecular Clouds

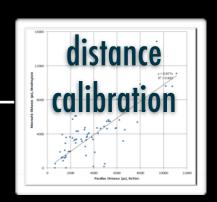


Dame et al. 2001

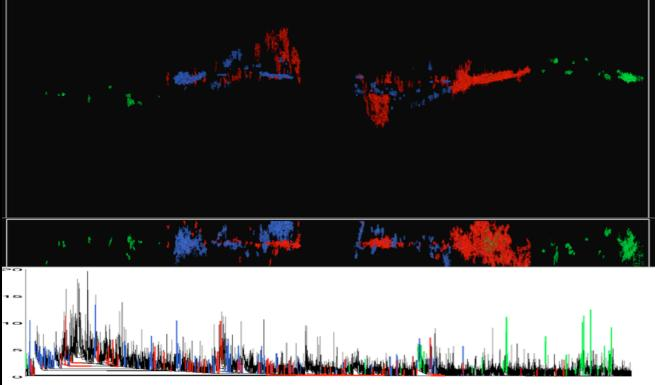


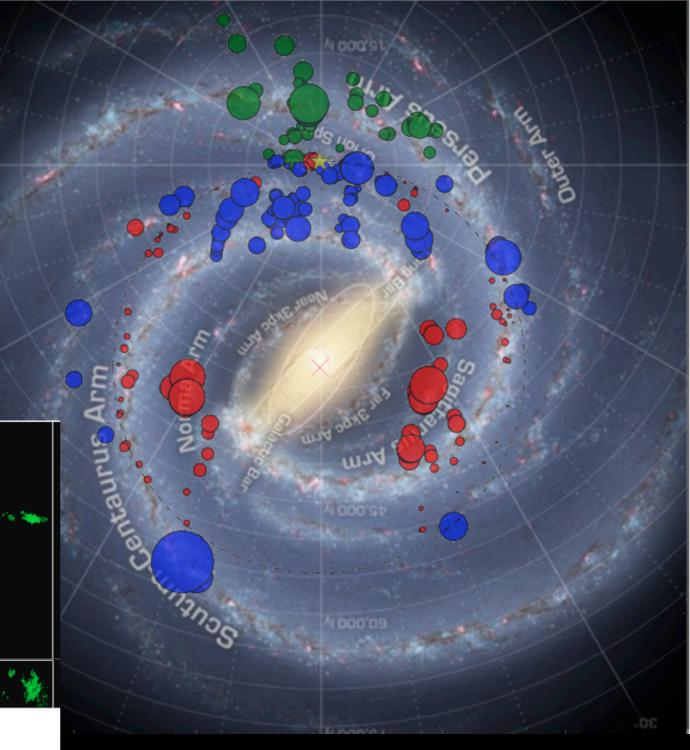


Many contributors to projects highlighted here include: Beaumont, Benjamin, Dame, Duval, Goodman, Offner, Reid, Rice



Preliminary Census of "Bound" Features



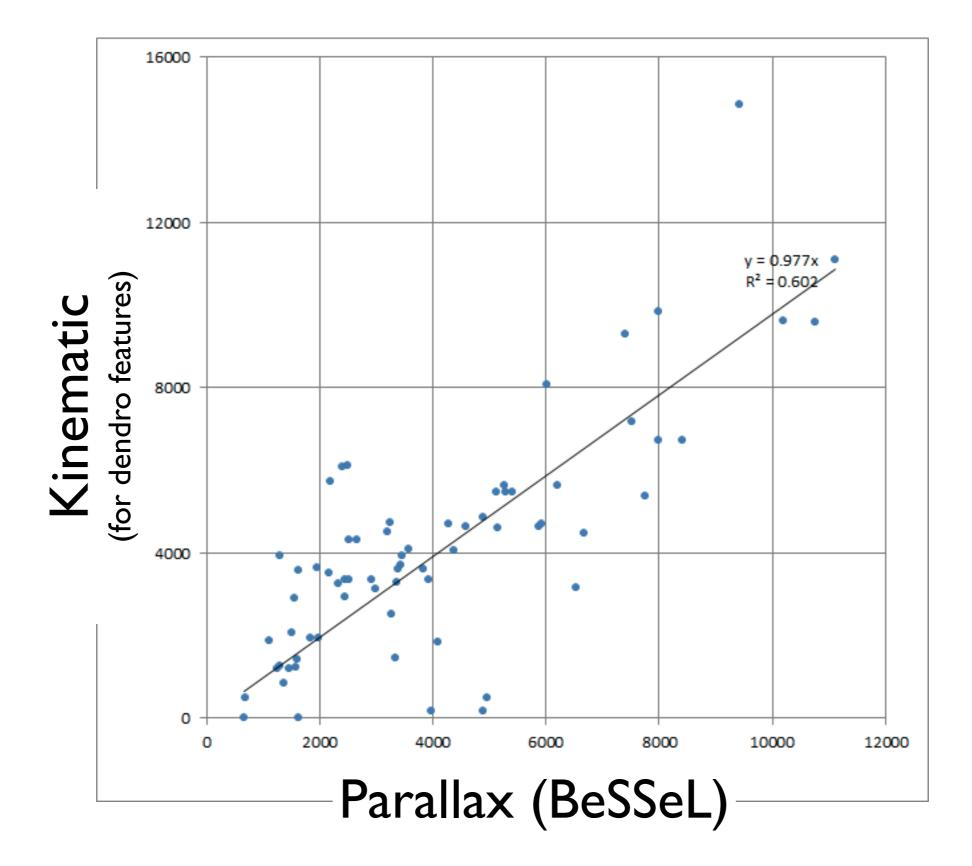


Rice, Beaumont, Dame & Goodman 2014

What does "bound" mean?

And, how good are distances?

Kinematic distances are OK, but not fantastic...



from Sara Duval's Harvard Junior Thesis with AG, 2013 (thanks to Dame & Reid)

Bound? (2008: Frank Shu asks for a "test of the test")

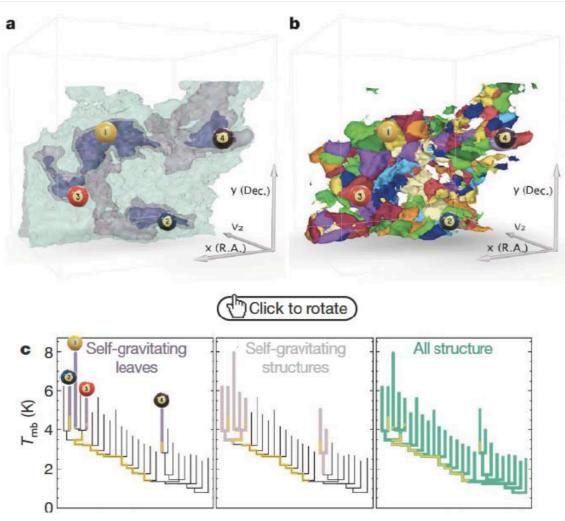


Figure 2 Dendrogram (a) and CLUMPFIND (b) decompositions of ¹³CO in the L1448 region of Perseus shown in *p*-*p*-*v* space. Panels in (c) show dendrograms, colored to match surfaces in (a). Yellow highlights in (c) mark bound regions according to a virial analysis. In the published PDF version of Goodman et al. (2009b), this figure is interactive. Interested readers can download the paper from *Nature*, or visit tinyurl.com/Nature3Dpdf for a video demo.

Goodman, Rosolowsky, Borkin, Foster, Halle, Kauffmann, Pineda 2009


Yellow highlighting= "self-gravitating" ...where "self-gravitating" just means

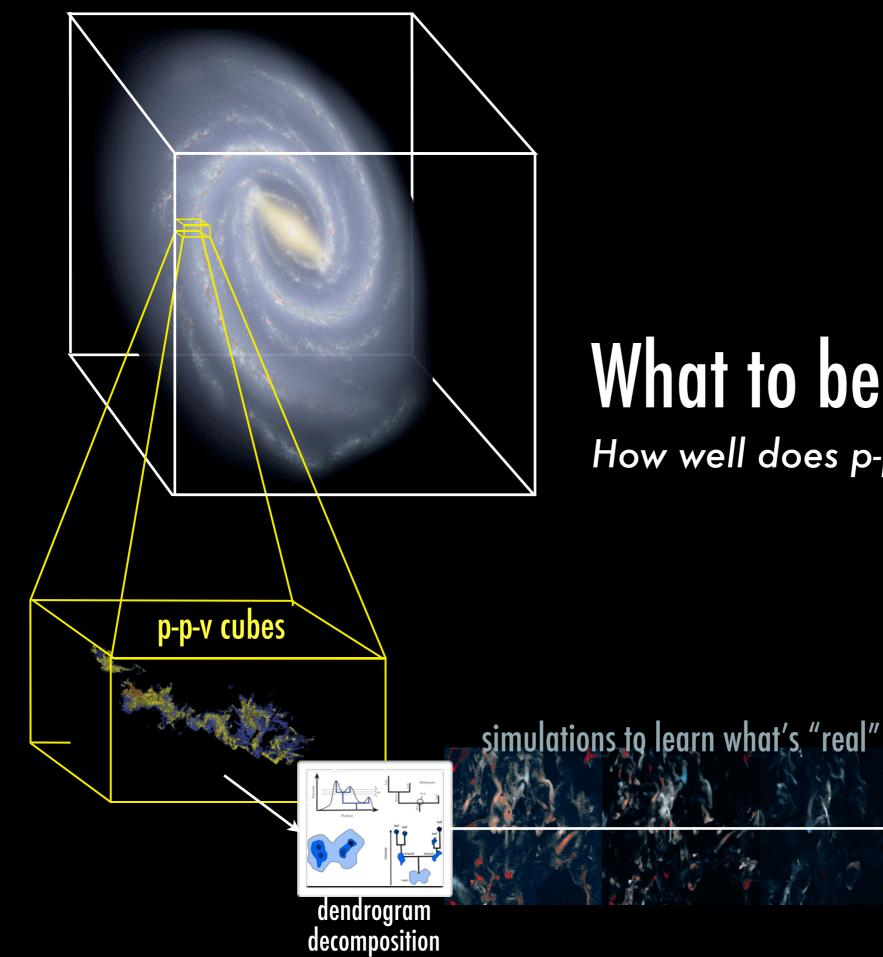
 $\alpha_{\rm vir} \, (=5 \, {\rm s}_{\nu}^2 R / M_{\rm lum}) < 2$

cf. Bertoldi & McKee 1992

Tests

- •*p*-*p*-**v** OK for *p*-*p*-*p*?
- ignoring all but gravity & random KE OK?
- ¹³CO good enough?

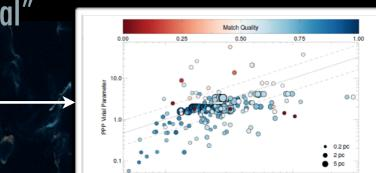




Many contributors to projects highlighted here include: Alves, Beaumont, Benjamin, Borkin, Glover, Goodman, Hurt, Offner, Rosolowsky, Shetty

What to believe?

How well does p-p-v represent p-p-p?



Mossured Virial Paramete



Taste test: Using simulations, and synthetic observations of those simulations, measure "match quality" (indicating p-p-v space overlap of "<u>real</u>" p-p-p dendrogram features projected in to p-p-v space, and structures <u>found</u> in p-p-v dendrogram).

Beaumont, Offner, Shetty, Glover & Goodman 2013, using RADMC-3D from Dullemond et al. cf. prior work of Stella Offner, Rowan Smith, Erik Rosolowsky, Paolo Padoan, Rahul Shetty, et al.

p-p-v views, ¹³CO

Perseus

Table 2.	Summary	of each	simulation
----------	---------	---------	------------

	S11	01
Box Size	20 рс	25 рс
Simulation Code	Zeus-MP	ORION
Gridding	256 ³	$256^3 + 4$ levels of AMR refinement
Driven Turbulence?	Yes	Yes
Driving Power Spectrum	Uniform $1 < k < 2$	Uniform $1 < k < 2$
Gravity?	No	Yes
B field?	5.85 uG	0
Gas Temperature	Variable (10-200K)	15K
Chemistry	H, O, C	None
Background UV	$2.7e-3 \text{ erg cm}^{-2} \text{ s}^{-1}$	No
Constant CO Abundance	No	1.75 e-4
¹² CO/ ¹³ CO abundance	70	70
Radiative Transfer Code	RADMC 3D	RADMC 3D
Microturbulence	0.2 km s^{-1}	0.2 km s ⁻¹
Metallicity	Solar	N/A
Mean number density (nH)	100 cm^{-3}	58 cm ⁻ 3
Mach Number	~ 6	22
Isothermal?	No	Yes
Output time(s)	5.7 Myr	2.5 Myr
Mass in stars	N/A	722 Msun (2.4%)

Beaumont, Offner, Shetty, Glover & Goodman 2013

Simulaton "OI" yes g, no B, no chemistry



Match Quality

good bad

movies include a noise model, in both cases

Table 2. Summary of each simulation

	S11	01
Box Size	20 рс	25 рс
Simulation Code	Zeus-MP	ORION
Gridding	256 ³	$256^3 + 4$ levels of AMR refinement
Driven Turbulence?	Yes	Yes
Driving Power Spectrum	Uniform $1 < k < 2$	Uniform $1 < k < 2$
Gravity?	No	Yes
B field?	5.85 uG	0
Gas Temperature	Variable (10-200K)	15K
Chemistry	H, O, C	None
Background UV	$2.7e-3 \text{ erg cm}^{-2} \text{ s}^{-1}$	No
Constant CO Abundance	No	1.75 e-4
¹² CO/ ¹³ CO abundance	70	70
Radiative Transfer Code	RADMC 3D	RADMC 3D
Microturbulence	0.2 km s^{-1}	0.2 km s^{-1}
Metallicity	Solar	N/A
Mean number density (nH)	100 cm^{-3}	58 cm ⁻ 3
Mach Number	~ 6	22
Isothermal?	No	Yes
Output time(s)	5.7 Myr	2.5 Муг
Mass in stars	N/A	722 Msun (2.4%)

Beaumont, Offner, Shetty, Glover & Goodman 2013

no g, yes B, yes chemistry/uv

"S11"

yes g, no B, no chemistry

// 1 //



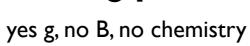
¹³CO(1-

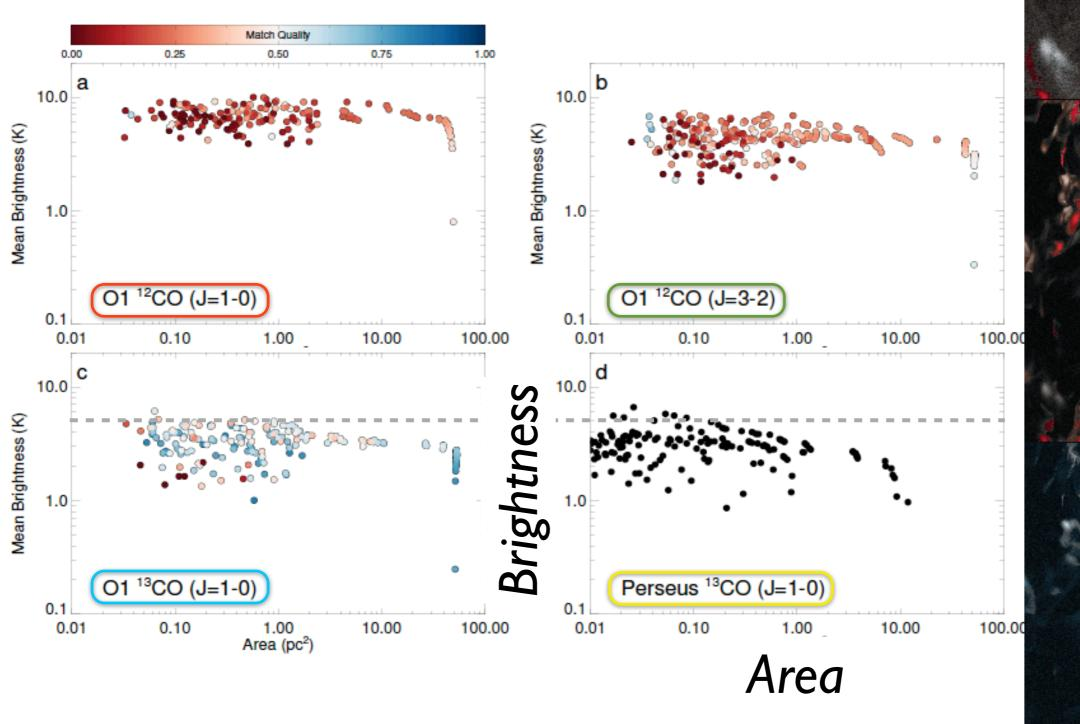
¹²CO(1-0)

Match Quality



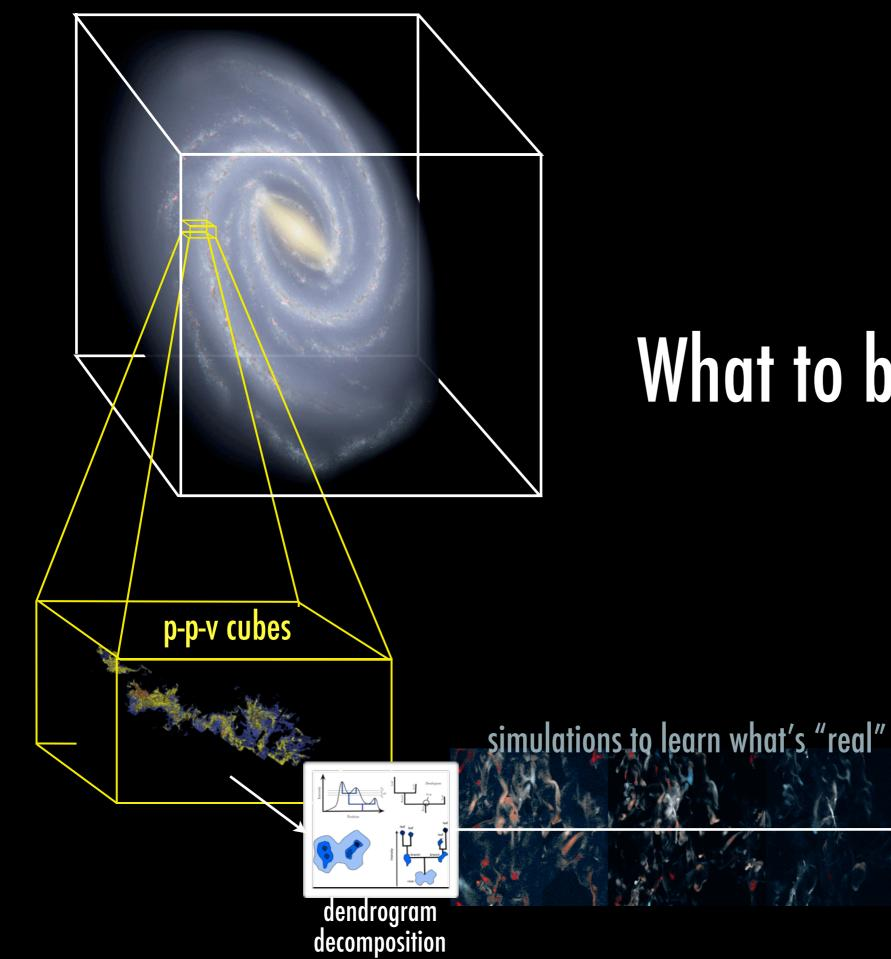
ad





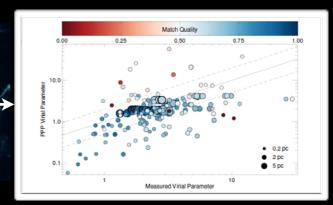
Beaumont, Offner, Shetty, Glover & Goodman 2013





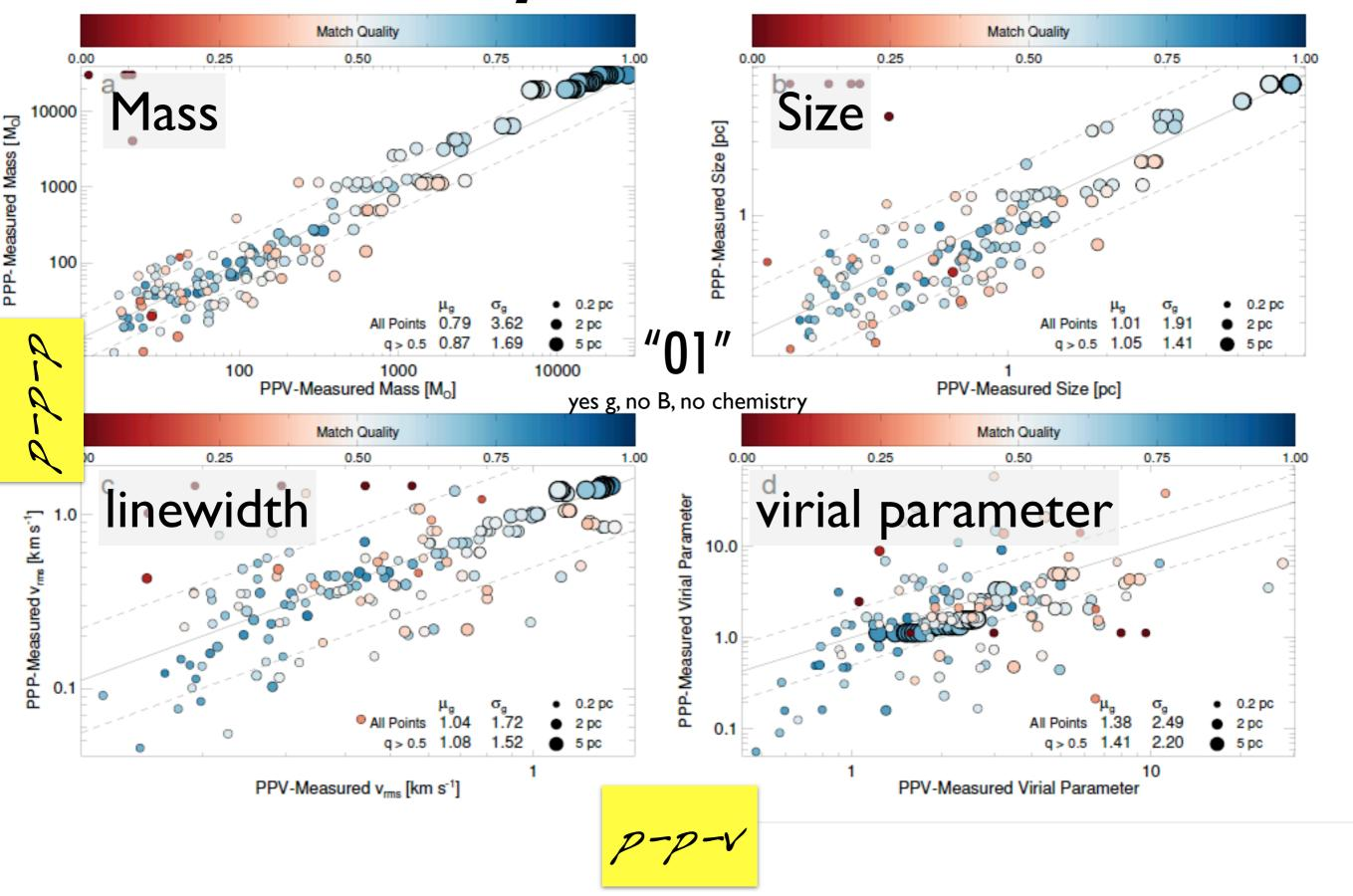
Many contributors to projects highlighted here include: Alves, Beaumont, Benjamin, Borkin, Glover, Goodman, Hurt, Offner, Rosolowsky, Shetty

What to believe?



Match Quality good bad

¹³CO(1-0)



Match Quality good bad

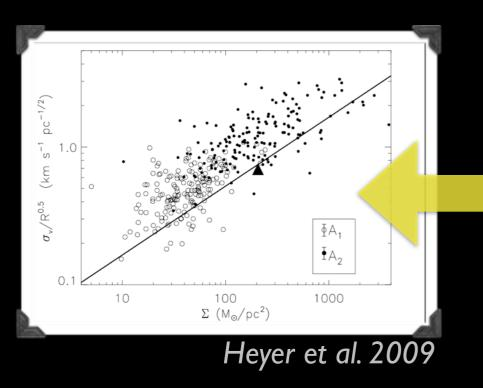
PPP-Measured Mass [Mo]

Match Quality Match Quality 0.00 0.25 0.50 0.75 0.00 0.25 0.50 0.75 1.00 1.00 \odot 00 Size Mass 1000 PPP-Measured Size [pc] (0)000 100 Q 0.2 pc 0.2 pc σ_{a} 2.39 1.61 2 pc 1.07 All Points All Points 1.772 pc q > 0.5 1.73 || 1.81 1.10 1.62 5 pc q > 0.5 5 pc 100 10 1000 PPV-Measured Mass [Mo] PPV-Measured Size [pc] no g, yes B, yes chemistry/uv Match Quality Match Quality 0.25 0.75 0.00 0.25 0.50 0.50 1.00 0.75 1.00 virial parameter linewidth PPP-Measured Virial Parameter PPP-Measured v_{rms} [km s⁻¹] 10 0 0 0000 1 0 0 00 σ_g 0.2 pc 0.2 pc All Points 1.05 1.66 0.62 2.4 2 pc 2 pc 1.08 1.52 0.64 2.345 pc 0 > 0.55 pc 1 10 PPV-Measured v_{rms} [km s⁻¹] PPV-Measured Virial Parameter

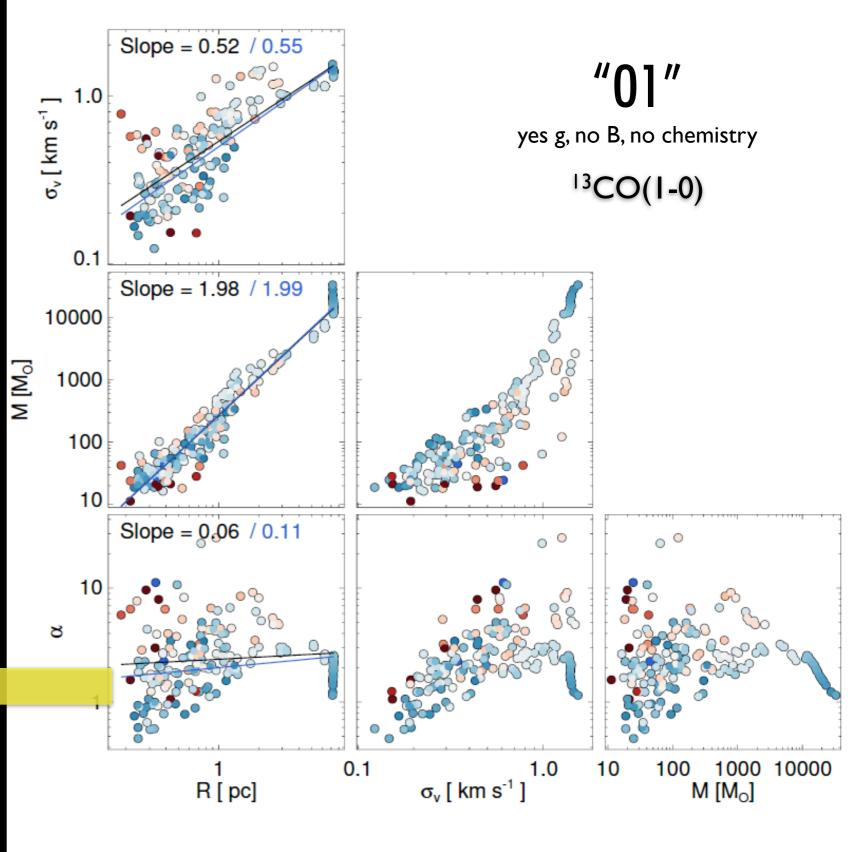
 $^{13}CO(1-0)$


Match Quality "Larson Relations"

 $\alpha_{\rm vir} (=5 \, {\rm s}_{\nu}^2 R / M_{\rm lum})$ so, note, then if $M \sim R^2$, $\alpha_{\rm vir} \sim {\rm s}_{\nu}^{2/} R$



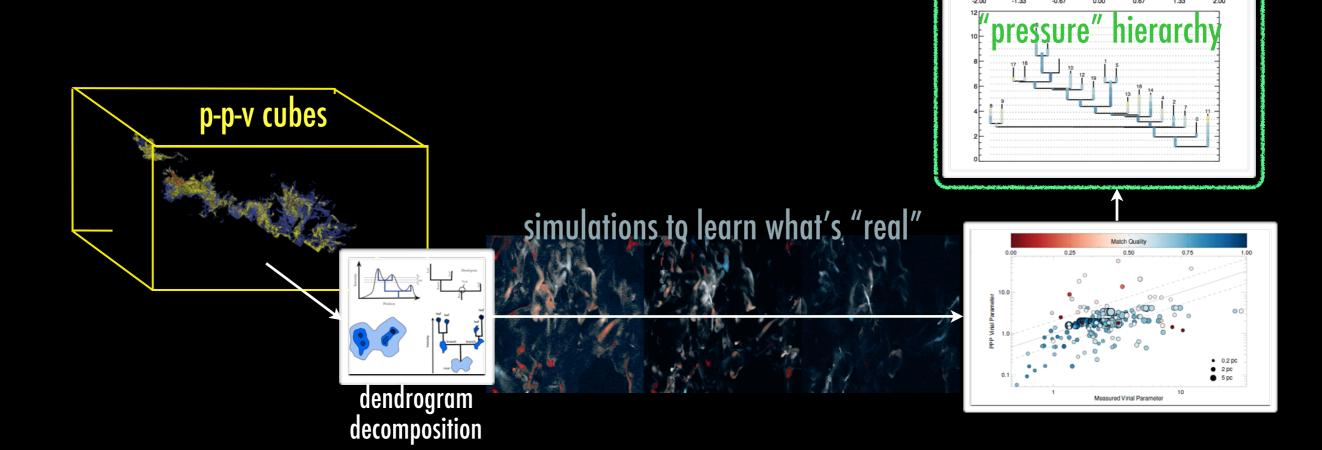
good bad





Role of Pressure Can we measure it?

Contributors to projects highlighted here include Beaumont, Borkin, Faesi, Glover, Goodman, Offner, Shetty



OBSERVED "Pressure" = $P = \rho \sigma_v^2$

density (r) is derived from column density (N), which is derived from CO luminosity & "X-factor" assumptions

I-D velocity dispersion (S_v) is taken to be 2nd moment of velocity along the line of sight. (Can also assume $3D=3^{1/2} S_{v.}$)

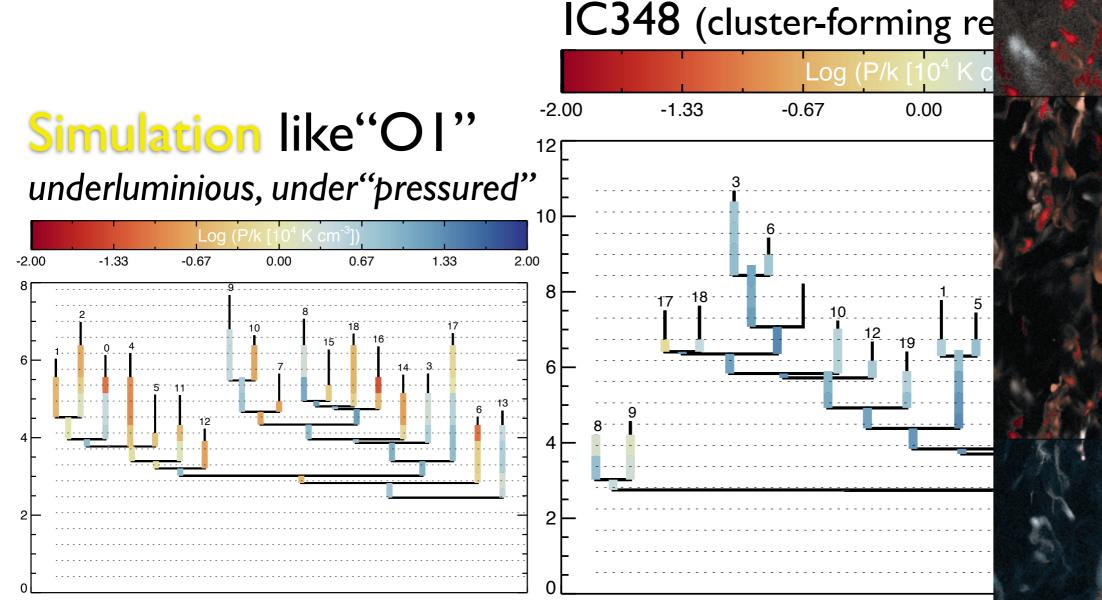
Operationally

$$\rho = (6.7\mu m_H L X_{CO}) / (\sqrt{\pi} * r)^3 \qquad \sigma_v^2 = \sum_i (I_i (v_i - v_0)^2) / (\sum_i I_i)$$

$$r = 1.91 \sqrt{x_{rms} y_{rms}} \qquad \sigma_v = \left[\frac{\sum (I_j v_j^2) - (\sum I_j v_j)^2 / \sum (I_j)}{\sum (I_j)} \right]^{1/2}$$


¹³CO "Pressure"-Encoded Dendrograms

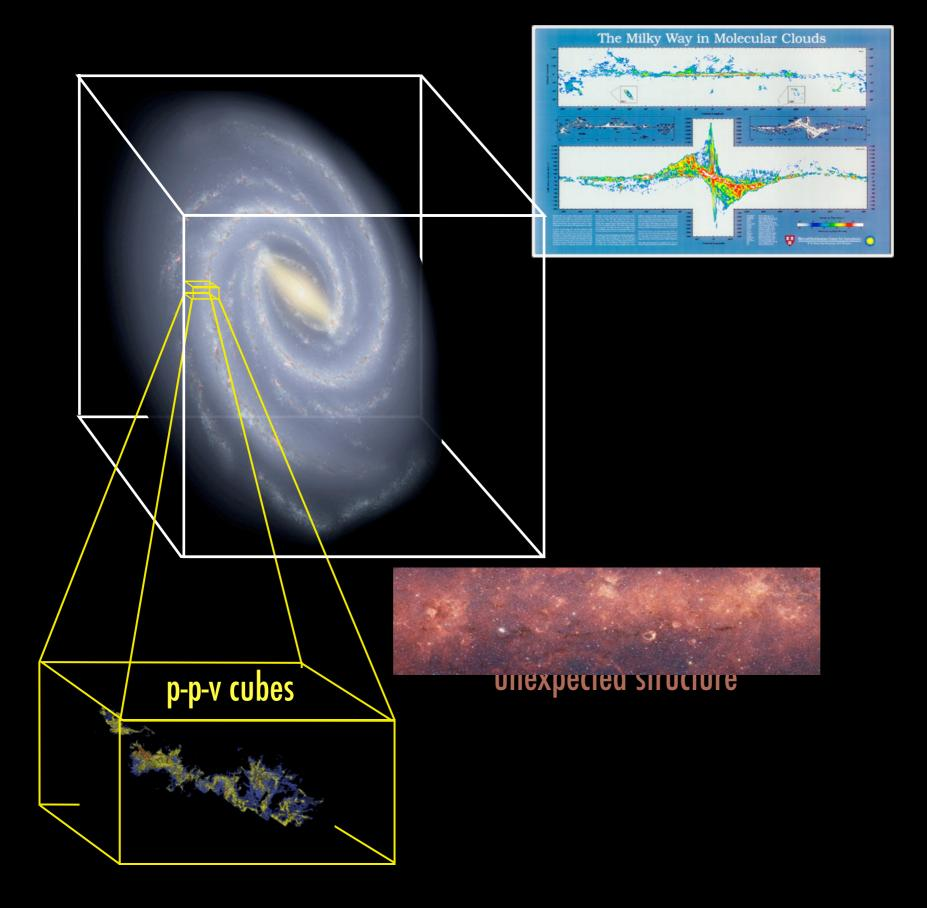
does pressure really "drop" at peaks? (unlikely!)



 $^{13}CO(1-0)$

Faesi, Offner, Beaumont & Goodman 2014





Many contributors to projects highlighted here include: Ahmed, Alves, Beaumont, Benjamin, Borkin, Burkert, Dame, Goodman, Hurt, Jackson, Kauffmann, Robitaille



Article view

- Folder view
- ...I Newsfeed view

Article index

- Introduction 1
- Nessie longer
- 🔰 🖪 1 nessie findingchart
- 🔰 🖾 Table1 mass nessie
- 3d position
- 2galactic coords
- Using rotation curves
- > Gdrafttopview
- Co velocities
- 🔰 🔚 4draft co sky
- Nh3 velocities
- 🔰 🖾 5draft side view
- 🕨 🖾 7 draftnessie co lv
- Significance
- Image: Bones dobbs
- Can we map full skeleton
- 9ic342 jarrett lowres

Quick edit
How do I..?

Settings

WORKING DRAFT of OPEN SCIENCE ARTICLE SAUTHOREA.COM/249


The Bones of the Milky Way


Alyssa Goodman, Joao Alves, Chris Beaumont, Tom Dame, James Jackson, Jens Kauffmann, Thomas Robitaille, Alberto Pepe, Michelle Borkin, Andreas Burkert, Bob Benjamin + Add author + Export article

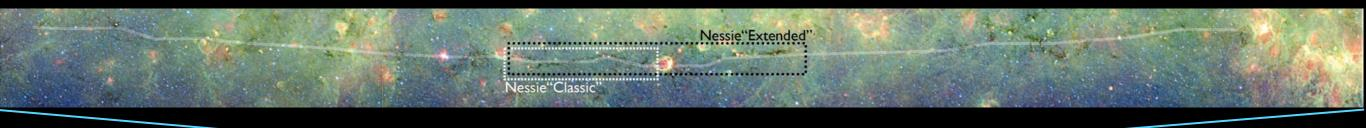
Abstract. The very long, thin infared dark cloud ``Nessie" is even longer than had been previously claimed, and an analysis of its Galactic location suggests that it lies directly in the Milky Way's mid-plane, tracing out a highly elongated bone-like feature within the prominent Scutum-Centaurus spiral arm. Reanalysis of mid-infrared imagery from the Spitzer Space Telescope shows that this IRDC is at least 2, and possibly as many as 8 times longer than had originally been claimed by Nessie's discoverers, Jackson et al. (2010); its aspect ratio is therefore at least 150:1, and possibly as large as 800:1. A careful accounting for both the Sun's offset from the Galactic plane (~ 25 pc) and the Galactic center's offset from the $(l^{II}, b^{II}) = (0, 0)$ position defined by the IAU in 1959 shows that the latitude of the true Galactic mid-plane at the 3.1 kpc distance to the Scutum-Centaurus Arm is not b = 0, but instead closer to b = -0.5, which is the latitude of Nessie to within a few pc. Apparently, Nessie lies in the Galactic mid-plane. An analysis of the radial velocities of low-density (CO) and high-density (NH₃) gas associated with the Nessie dust feature suggests that Nessie runs along the Scutum-Centaurus Arm in position-position-velocity space, which means it likely forms a dense 'spine' of the arm in real space as well. No galaxy-scale simulation to date has the spatial resolution to predict a Nessie-like feature, but extant simulations do suggest that highly elongated over-dense filaments should be associated with a galaxy's spiral arms. Nessie is situated in the closest major spiral arm to the Sun toward the inner Galaxy, and appears almost perpendicular to our line of sight, making it the easiest feature of its kind to detect from our location (a shadow of an Arm's bone, illuminated by the Galaxy beyond). Although the Sun's offset from the Galactic plane is not significant compared with the thickness of the plane as traced by Population I objects such as GMCs and HII regions, it may be significant compared with an extremely thin layer that might be traced out by Nessie-like objects. Future high-resolution extinction and molecular line data may therefore allow us to exploit the Sun's position above the plane to gain a small amount of perspective on the Galactic disk.

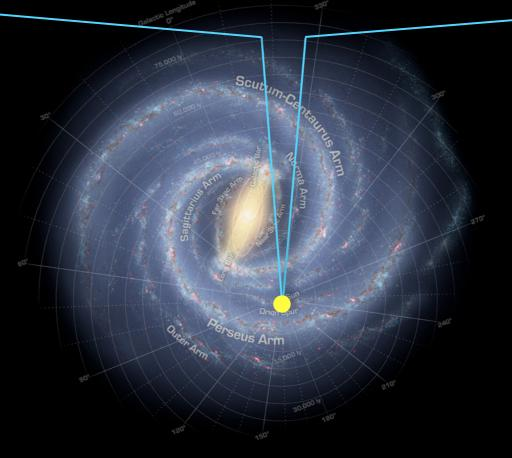


"Is Nessie Parallel to the Galactic Plane?"-A. Burkert, Ringberg 2012








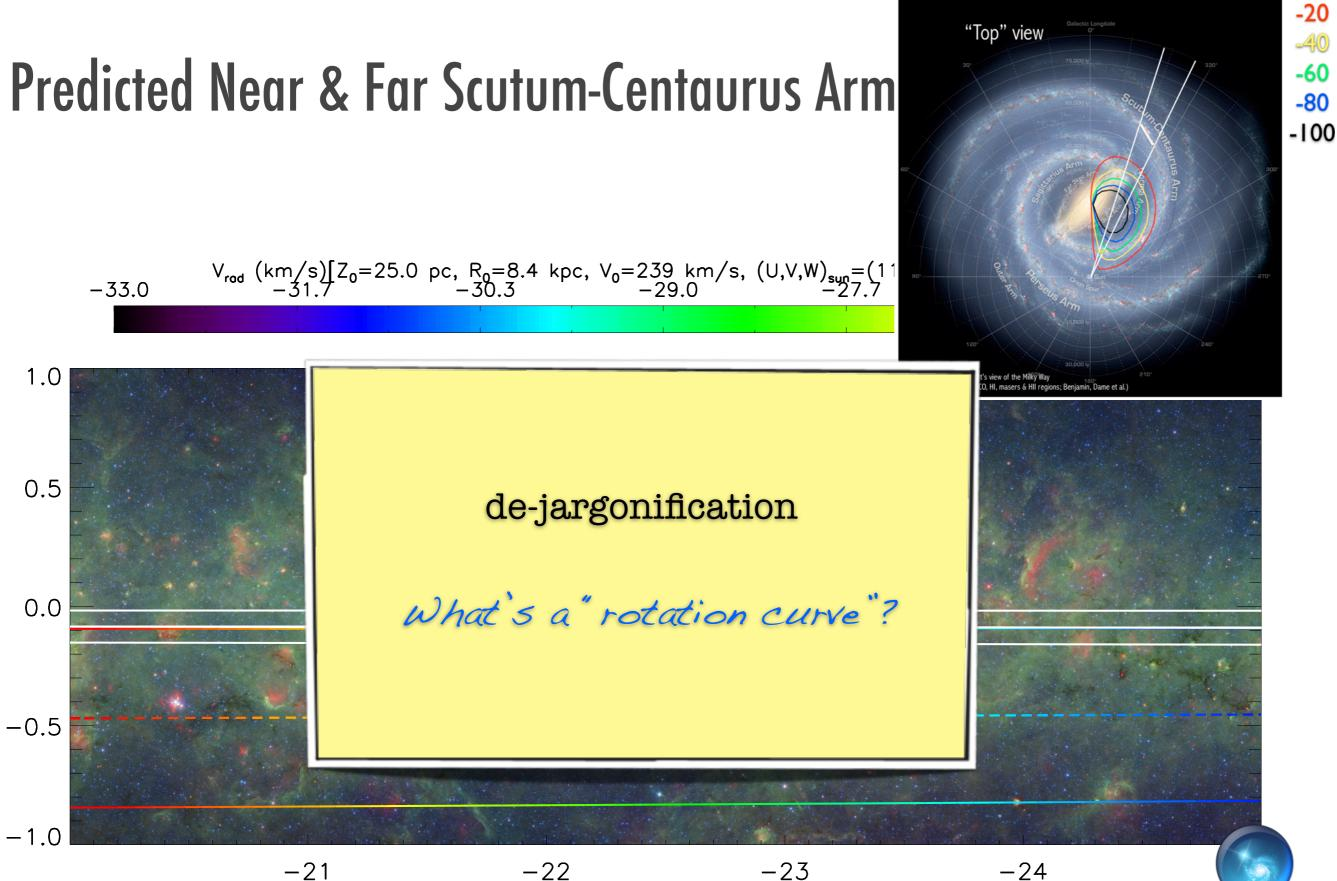


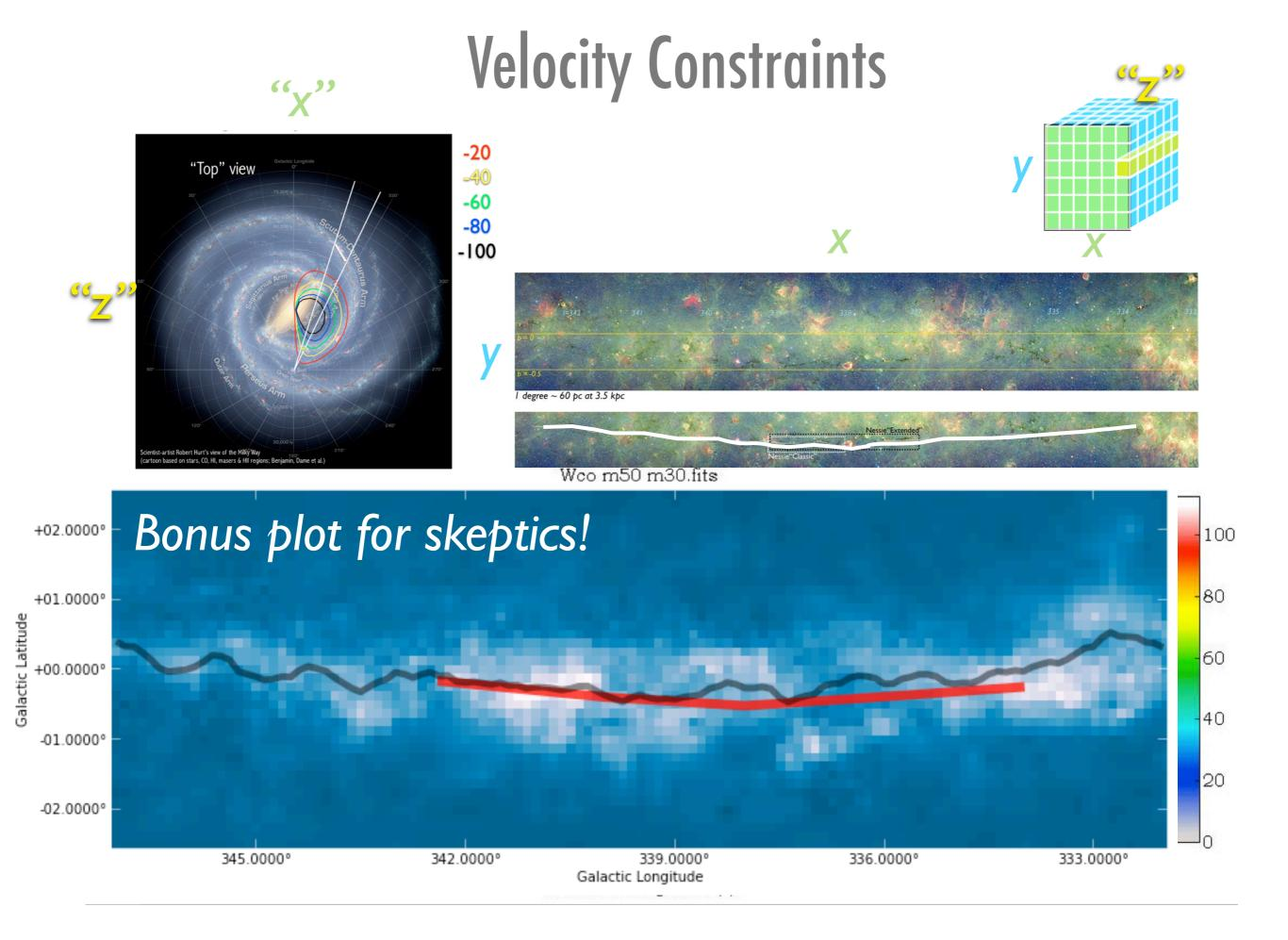
Why b<0?! Galactic Geometry: 1959 and Now



Nessie"Extended" Nessie"Classic"

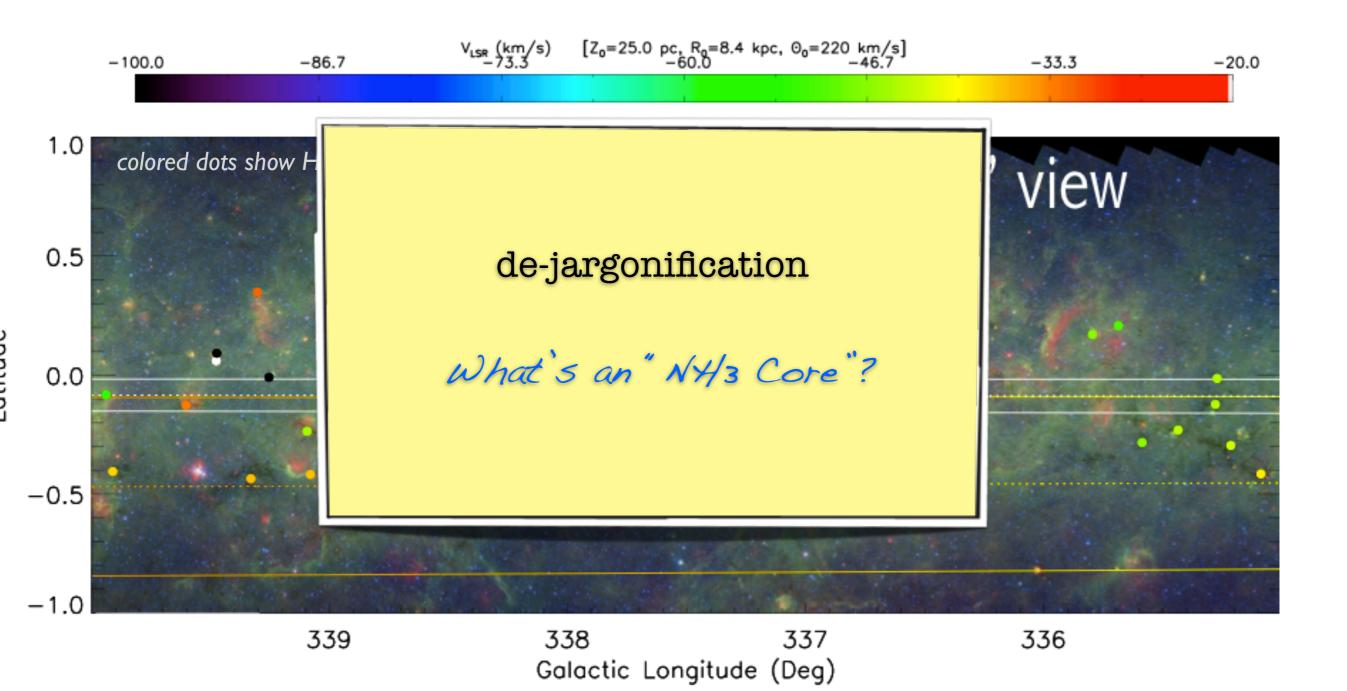
The equatorial plane of the new co-ordinate system must of necessity pass through the sun. It is a fortunate circumstance that, within the observational uncertainty, both the sun and Sagittarius A lie in the mean plane of the Galaxy as determined from the hydrogen observations. If the sun had not been so placed, points in the mean plane would not lie on the galactic equator. [Blaauw et al. 1959]



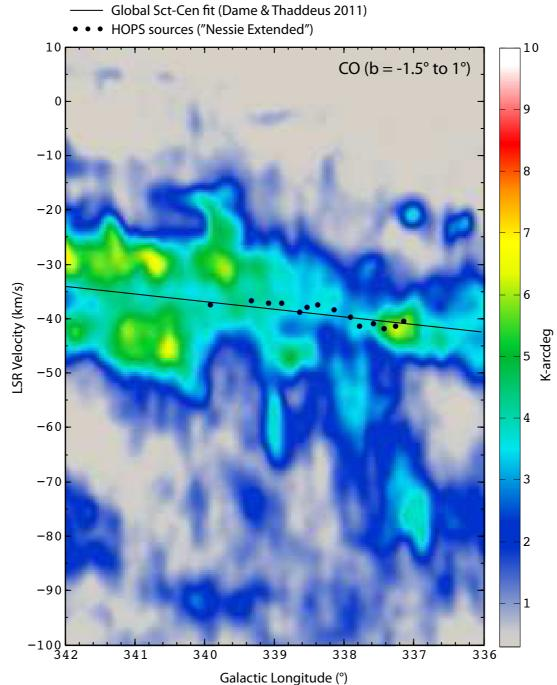




Predicted Velocities match NH₃ Cores in Nessie Perfectly

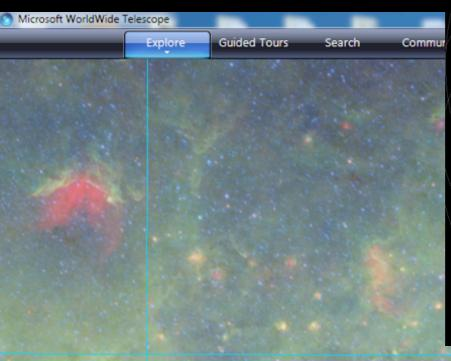


Predicted Velocities match NH₃ Cores in Nessie Perfectly



black dots show HOPS NH₃ velocities from Purcell et al. 2012; color is CO; line is log-spiral fit to full Scut-Cen Arm


Other Arms? Other Nessies?

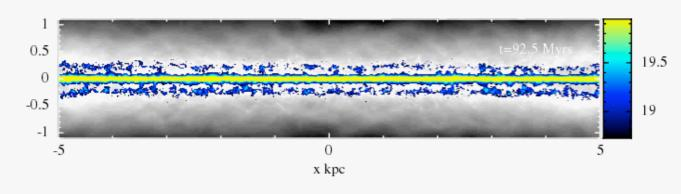


Norma Perseus Scutum

2013 Harvard Junior Thesis of Rabeea Ahmed with AG, thanks to Tom Dame & Bob Benjamin

What's a bone?






(flipped) image of IC342 from Jarrett et al. 2012; WISE Enhanced Resolution Galaxy Atlas

Dobbs & Pringle 2013

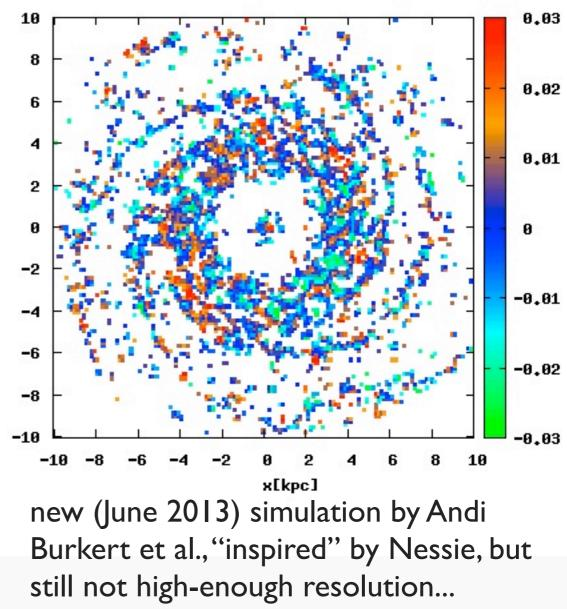
What's a bone?




(flipped) image of IC342 from Jarrett et al. 2012; WISE Enhanced Resolution Galaxy Atlas

What does Nessie mark?





Andi says we need 1 billion particles to see Nessies...



Numerically Constraining Star Formation in the Real Universe, with Observations

Alyssa A. Goodman

Harvard-Smithsonian Center for Astrophysics

🚨 Log in / create account

UNIVERSE3D.org

Page Discussion

Read View source View history

The intention of Universe3D.org is to host links to web content that enable the enhancement of our three-dimensional view of

Go Search

Navigation

Home 3D Viewers Datasets Images Videos Publications & Presentations

More

About Universe3D.org Related Meetings Contact Help

Toolbox

What links here Related changes Special pages Printable version Permanent link

Recently added Dataset

the Universe. Feel free to join in and edit--Wikipedia-style!

What is Universe3D.org?


Methanol MultiBeam Survey & The Methanol MultiBeam Survey is a sensitive survey of massive young stars in the Milky Way Galaxy to detect methanol masers. The survey is carried out by scanning the telescope in galactic longitude. Spectra cover a 4-MHz band, corresponding to a velocity range of 180 km/s, with 2048 channels each separated by 0.09 km/s. Regions towards the galactic centre are scanned more than once with different velocity settings, so that all likely radial velocities are searched. A second frequency band centred on the 6035-MHz line of hydroxyl (OH) is observed in parallel with the methanol band.

Astronomy News

The Week in Pictures: June 15–21, 2013 Astronomy Magazine News Article -Released:6/21/2013 Fri, 21 Jun 2013 00:00:00 GMT Survey Coverage of the Milky Way

Note: All Survey Names on this page are hyperfinited.

Datasets



Distance	Wavelength					
	Gamma Ray	X-Ray	Ultraviolet	Optical	Infrared	Radio
Solar System	*	*	*	*	*	*
Nearby Stars	*	*	*	*	*	*
Milky Way	*	*	*	*	*	*
Local Group Galaxies	*	*	*	*	*	*
z ~ 0 Galaxies	*	*	*	*	*	*
z > 0 Galaxies	*	*	*	*	*	*
High Redshift Universe	*	*	*	*	*	*
Early Universe	*	*	*	*	*	*

If you want to add a new dataset click here.

🛧: Datasets available

*: No Datasets available yet

